RL207

GENERAL PURPOSE SILICON RECTIFIER

REVERSE VOLTAGE 50 to 1000 Volts

FORWARD CURRENT 2.0 Amperes

FEATURES

The plastic package carries Underwriters Laboratory

Flammability Classification 94V-0

Construction utilizes void-free molded plastic technique

Low reverse leakage

High forward surge current capability

High temperature soldering guaranteed:

250°C/10 seconds,0.375"(9.5mm) lead length,

5 lbs. (2.3kg) tension

MECHANICAL DATA

Case: JEDEC DO-15 molded plastic body

Terminals: Plated axial leads, solderable per MIL-STD-750.

Single phase, half wave, 60Hz, resistive or inductive load.

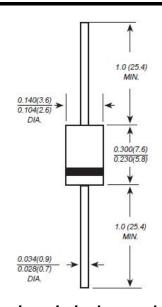
Method 2026

Polarity: Color band denotes cathode end

Mounting position: Any

Weight: 0.014 ounce, 0.40 grams

DO-15



MAXIMUM RATINGS AND ELECTRICAL CHARACTERISTICS

Dimensions in inches and (millimeters) Ratings at 25°C ambient temperature unless otherwise specified,

For capacitive load derate current by 20%

PARAMETER	SYMBOL	RL201	RL202	RL203	RL204	RL205	RL206	RL207	UNIT
Maximum Repetitive Peak Reverse Voltage	V _{RRM}	50	100	200	400	600	800	1000	VOLTS
Maximum RMS Voltage	V _{RMS}	35	70	140	280	420	560	700	VOLTS
Maximum DC Blocking Voltage	V _{DC}	50	100	200	400	600	800	1000	VOLTS
Maximum average forward rectified current 0.375"(9.5mm) lead length at T _A =75°C	I _(AV)	2.0							Amp
Peak Forward Surge Current 8.3ms single half sine-wave superimposed on rated load (JEDEC Method)	IFSM	50.0							Amps
Maximum instantaneous forward voltage at 2.0A	V_{F}	1.4							VOLTS
Maximum DC Reverse Current TA= 25 ℃		5.0							uA
at Rated DC blocking voltage $TA = 100^{\circ}C$	l _R	200.0							
Typical Junction Capacitance (Note 1)	CJ	20.0							pF
Typical Thermal Resistance (Note 2)	RөJA	50.0							°C/W
Operating junction and storage temperature range	T _J ,Тsтg	-65 to +175							$^{\circ}$ C

- 1- Measured at 1MHz and applied reverse voltage of 4.0V D.C.
- 2-Thermal resistance from junction to ambient at 0.375"(9.5mm)lead length ,P.C.B. mounted

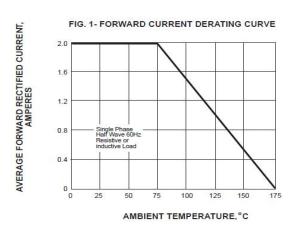
Kingtronics[®] International Company

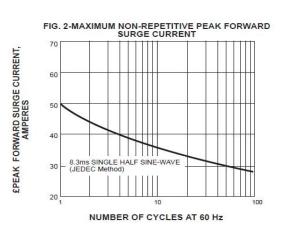
Website: www.kingtronics.com Email: info@kingtronics.com Tel: (852) 8106 7033 Fax: (852) 8106 7099

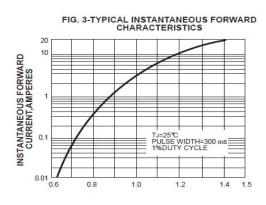
Kingtronics®

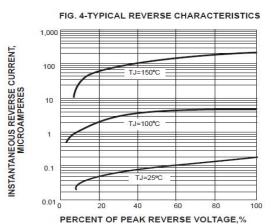
RL201 THRU RL207

RATINGS AND CHARACTERISTIC CURVES

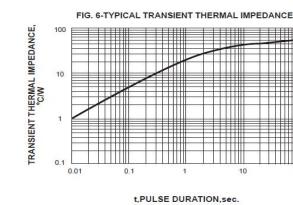


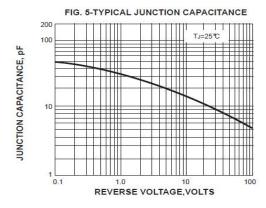












Note: Specifications are subject to change without notice.

Kingtronics® International Company

Website: www.kingtronics.com Email: info@kingtronics.com Tel: (852) 8106 7033 Fax: (852) 8106 7099